Cal TF Custom Subcommittee Meeting #1



CALIFORNIA

TECHNICAL FORUM

ARLIS REYNOLDS CHAU NGUYEN OCTOBER 05, 2022

Subcommittee Overview



Subcommittee Objective

1) develop standard savings estimation methods, calculation tools, and data requirements for select custom measures Outcome: Recommend SW standard methods/tool/requirements for TF review

2) develop a statewide naming convention for custom measures

Outcome: Recommend SW standard nomenclature for custom measures for TF review

3) provide input on Cal TF Staff analysis of how existing eTRM tools can be used to standardize and streamline custom projects Outcome: Recommend eTRM enhancements to support custom measures; TBD

Agenda & Goals



Meeting Agenda

- Custom Measure Standardization Approach [10 min]
- eTRM enhancements for Custom Measures [15 min]
- Measure-Specific Discussions [70 min]
- Planning for Custom Charette [10 min]
- Wrap-up & Action Items [5 min]

Meeting Goals

- Clarify measure standardization approach & goals
- Introduce eTRM Phase 1 enhancements
- Collect input for measure-specific characterizations

Quick Updates



- Meetings
 - 1st Wednesdays, 1pm to 3pm (remote)
 - 10/27 Custom Charette in Los Angeles
 - All subcommittee members should have received calendar invites

Subcommittee SharePoint Site

- <u>futeeenergy.sharepoint.com/sites/CalTFCustomSubcommittee</u>
- All subcommittee members should have received invitations
- Bookmark this site; we will include links in communications

Cal TF Website

- Meeting materials still posted on Cal TF website
- www.caltf.org/2022-subcommittees
- Questions: <u>arlis.reynolds@futee.biz</u> or 949-394-4339



SharePoint Site



	Additional general resources			
	Auditional general resources			
e	+ New 🗸 🕸 Page details 🖾 Analytics			
om Measure Library urce Library book	development of statewide sta	ittee site is the hub for subcommittee ad ndard methods and tools for custom me		ng
Home Page	Documents			See all
ersations	+ New \vee $\stackrel{\frown}{\uparrow}$ Upload \vee \boxplus Edit in grid view $\stackrel{\frown}{\leftarrow}$	Syn <mark>e</mark> 🖉 Export to Excel		cuments 🗸 🛈
ontents le bin	🗅 Name 🗸	Measure Description $$	Modified ${}^{\scriptstyle \vee}$	Modified By
IN MITT				
ne territi	0_Templates		September 15	Arlis Reynolds
e enti	0_Templates Chillers		September 15 September 14	Arlis Reynolds Arlis Reynolds
			GARO REGISTION AND A STREET	
	Chillers Process Boiler + Pipe Insulation Pump Overhaul		September 14	Arlis Reynolds
	Chillers Process Boiler + Pipe Insulation Pump Overhaul	Measure-specific folders – for background and working materials	September 14 September 14	Arlis Reynolds Arlis Reynolds
	Chillers Process Boiler + Pipe Insulation Pump Overhaul		September 14 September 14 September 14	Arlis Reynolds Arlis Reynolds Arlis Reynolds

Custom Measures

Objective: develop standard savings estimation methods, calculation tools, and data requirements for select custom measures

CALIFORNI TECHNICAL FORU

Measure Standardization Approach [draft]

start

ID measures for statewide standardization

- Subcommittee identify Measure Champion (MC)
- Stakeholders share resources, experts, background information, etc.
 - Upload key resources to SharePoint
- MC develop initial draft for SW recommendations
 - Measure definition (scope and boundaries)
 - Measure characterization
 - o Savings estimation methods
 - Guidelines for site-specific parameters
 - Data collection and M&V requirements
 - Determine whether tool is needed
- Input from TF, CPUC, other stakeholders
- MC revise based on feedback
 - Subcommittee affirmation
- Send recommendation to the TF for review/approval
- Publish custom measure in the eTRM
- Request CPUC Early Opinion on "hybrid" approach



Cal TF approved savings methods, hosted in the eTRM for transparency and access

Measure Characterization Fields



- Technology Summary
- Measure Case Description
- Base Case Description
- Code Requirements
- Program Requirements/Exclusions
- Data Collection Requirements
- kWh, kW, and Therms Savings (TBD)
- Life Cycle (EUL)
- Base Case Material Cost (\$/Unit)
- Measure Case Material Cost (\$/Unit)
- Base Case Labor Cost (\$/Unit)
- Measure Case Labor Cost (\$/Unit)
- Net-to-Gross
- Gross Savings Installation Adjustment (GSIA)
- Non-Energy Impacts
- DEER Differences Analysis

CHARACTERIZATION DI	EPENDENCIES 🔲 SUPPORTI	NG DATA	PERMUTATIONS SUBSCRIPTIONS
Measure Details		Measure Package	
STATEWIDE MEASURE ID SWWH008 MEASURE NAME Boiler, Process	SOURCE DESCRIPTION SWWH008-01 USE CATEGORY WH - Service & Domestic Hot Water	and reference files, a PDF of the c	SV files of parameters, value tables, permutation table haracterization, as well as the measure JSON file ct file format used for structured data).
EFFECTIVE DATE January 1, 2020	PALEAD	Or you can download a PDF of the Package.	e characterization only, separate from the full Measure
		Characterization	
Measure Case Description Base Case Description Code Requirements	Peak Elect Gas Saving Life Cycle	ic Demand Reduction (kW) s (Therms)	Net-to-Gross Gross Savings Installation Adjustment (GSIA) Non-Energy Impacts
Program Requirements Program Exclusions		Material Cost (S/Unit) ase Material Cost (S/Unit)	DEER Differences Analysis
Data Collection Requirements	Base Case	Labor Cost (S/Unit)	
Technology	Summary ure vessel that transfer heat pilers, a heat exchanger sep		

See examples of Measure Characterizations for deemed measures in the eTRM

eTRM Options for Custom

Objective: provide input on Cal TF Staff analysis of how existing eTRM tools can be used to standardize and streamline custom projects



eTRM for Custom

- Custom Measures
 - Information/Resources
 - Calculations
- Custom Projects
- Custom Project Review Workflows

Initial Approach ("Phase 1")

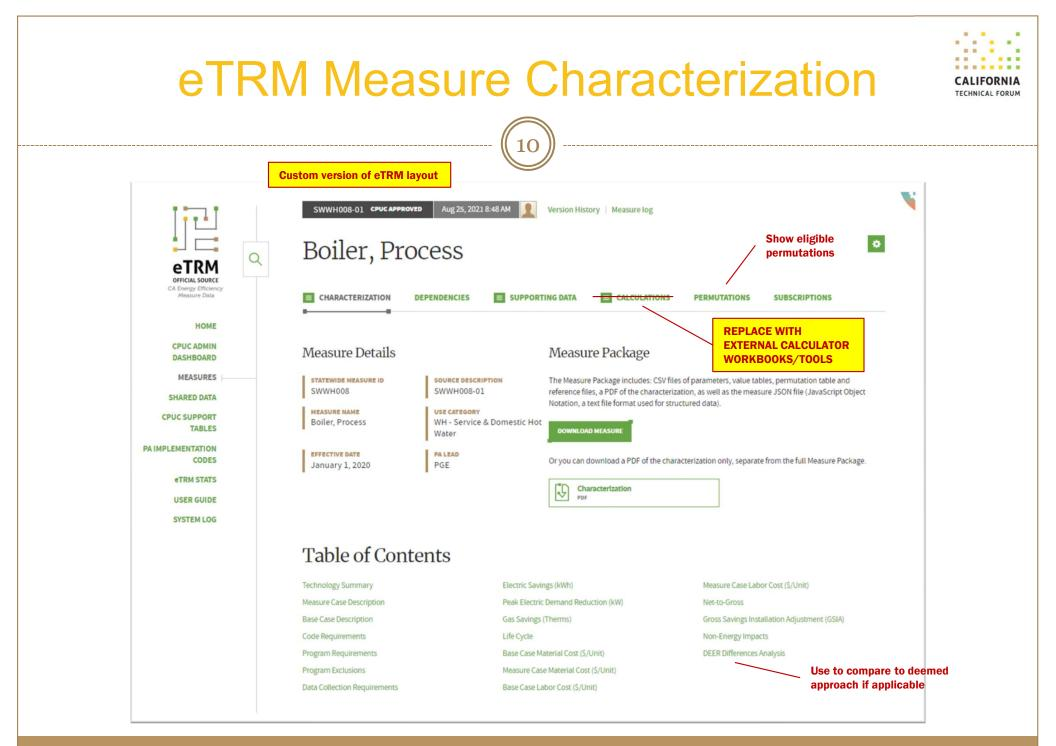
- A repository with version controls for external calculators
- eTRM measure template provides clear, consistent guidance on statewide standardized methods and requirements, with and access to tools

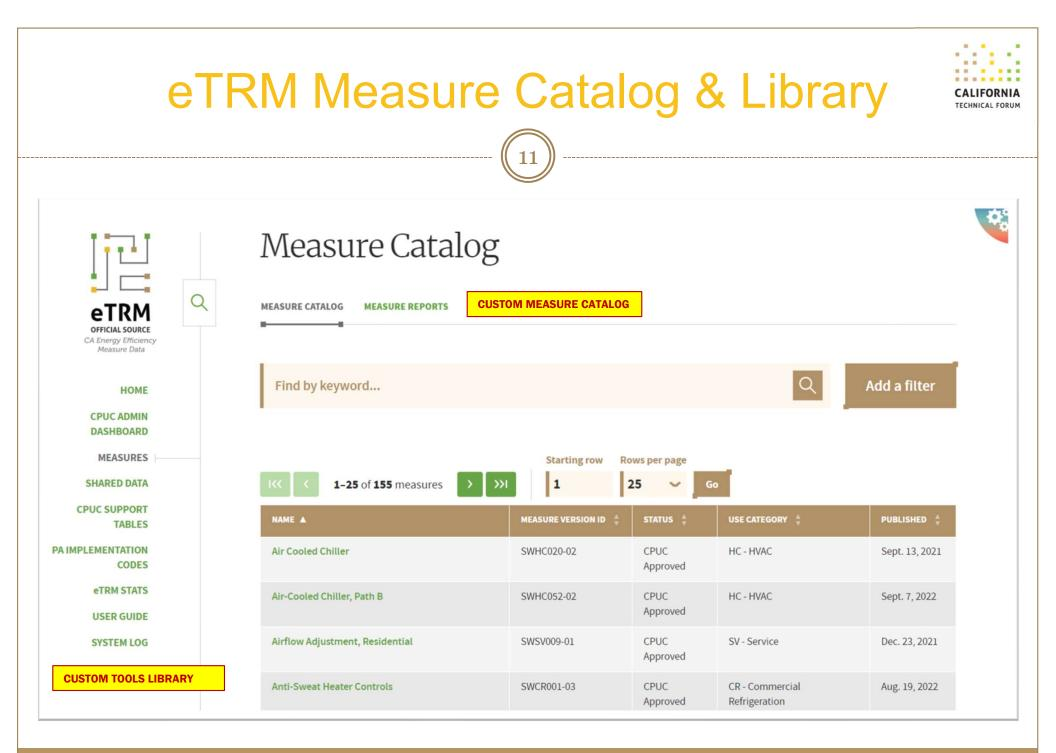


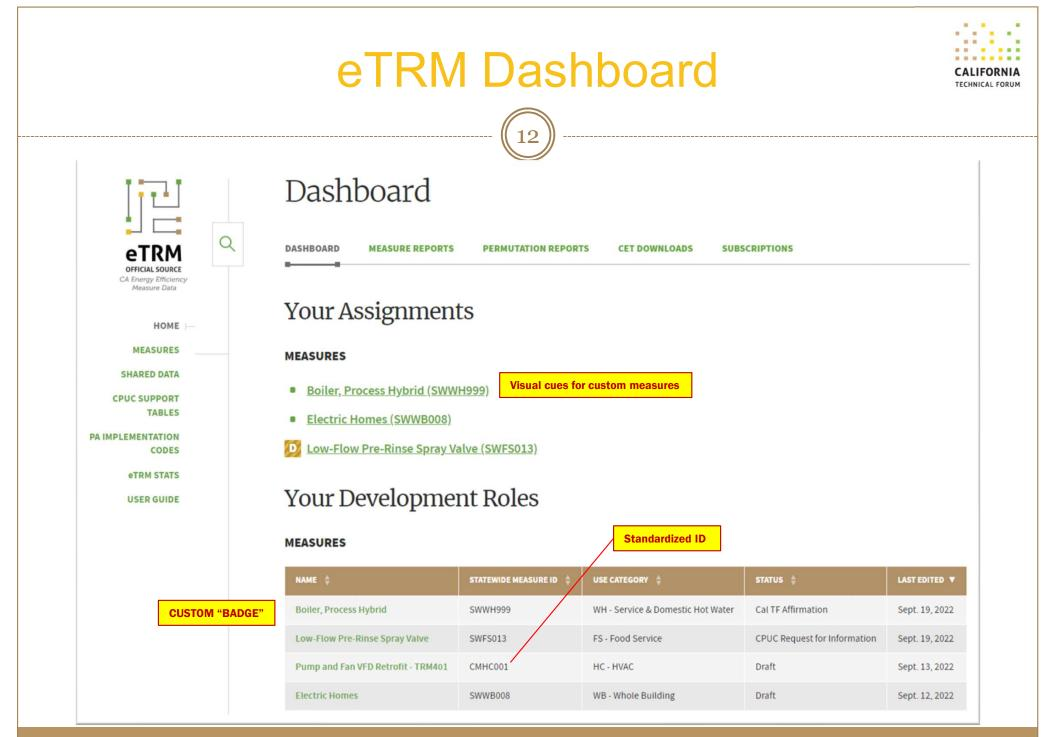
eTRM for Custom Measures

Initial Approach: A repository with version controls for external calculators

- Calculation spreadsheets and required documentation are available to download at measure level
- eTRM measure template provides clear, consistent guidance on statewide standardized methods and requirements and access to tools
 - Characterization describes the calculator history, scope, methodology, eligibility, and M&V requirements
 - Supporting Data defines the measure characteristic
 - Permutations Measure Detail IDs
- Top level custom tools library









eTRM Enhancements for Custom

13

- Next Steps
 - eTRM Phase 1 mockups
 - Discuss eTRM Phase 2+ (calculations, projects, and workflow) at the 10/27 Custom Charette
- Questions/Discussion

• Email <u>chau.nguyen@futee.biz</u>



Custom Measures

Objective: develop standard savings estimation methods, calculation tools, and data requirements for select custom measures

Note: Dropped MLC from the list due to parallel effort to create deemed measures



Measure-Specific Discussions

- Discuss measure scope and key resources
- Provide input on scope, examples, challenges, and other resources

Measure List

- Process Boiler, Pipe Insulation, Add-On
- Pump Overhaul
- Pumps
- Chiller Measures
- o RCX
- o Small HVAC
- o VFD on HVAC Fan



Measure Characterization – Step 1




- Technology Summary
 - Describe the technology/measure and how it saves energy
- Measure Case Description
 - Describe the high efficiency scenario and any boundaries (i.e., equipment efficiency > X; equipment size > Y)
- Base Case Description
 - Describe the high efficiency scenario and any boundaries (i.e., equipment efficiency > X; equipment size > Y)
- Code Requirements
 - Identify relevant code requirements
- Program Requirements/Exclusions
 - Identify eligibility requirements
- Data Collection Requirements
 - Indicate which savings parameters are relevant
- kWh, kW, and Therms Savings (TBD)
 - Indicate which savings parameters are relevant
 - Describe proposed method(s) for estimating savings (existing/available tools if applicable)
 - List key parameters
- Non-Energy Impacts
 - Indicate whether there are non-energy impacts to count
- DEER Differences Analysis
 - Describe any differences with comparable DEER approach





Process Boiler, Pipe Insulation, Add-On

Section	Guide	Responses
Technology Summary	Describe the technology/measure and how it saves energy	
Measure Case Description	Describe high efficiency scenario and any boundaries (i.e., equipment efficiency > X; equipment size > Y)	
Base Case Description	Describe base scenario and any boundaries (i.e., equipment efficiency > X; equipment size > Y)	
Code Requirements	Identify relevant code requirements	
Program Requirements/ Exclusions	Identify eligibility requirements	
Data Collection Requirements	List key parameters	
kWh, kW, and Therms Savings (TBD)	Indicate which savings parameters are relevant Describe proposed method(s) for estimating savings (existing/available tools if applicable)	
Non-Energy Impacts	Indicate whether there are non-energy impacts to count	
DEER Differences Analysis	Compare to DEER approach if applicable	



Pump Overhaul



Section	Guide	Responses
Technology Summary	Describe the technology/measure and how it saves energy	
Measure Case Description	Describe high efficiency scenario and any boundaries (i.e., equipment efficiency > X; equipment size > Y)	
Base Case Description	Describe base scenario and any boundaries (i.e., equipment efficiency > X; equipment size > Y)	
Code Requirements	Identify relevant code requirements	
Program Requirements/ Exclusions	Identify eligibility requirements	
Data Collection Requirements	List key parameters	
kWh, kW, and Therms Savings (TBD)	Indicate which savings parameters are relevant Describe proposed method(s) for estimating savings (existing/available tools if applicable)	
Non-Energy Impacts	Indicate whether there are non-energy impacts to count	
DEER Differences Analysis	Compare to DEER approach if applicable	



Pump Overhaul

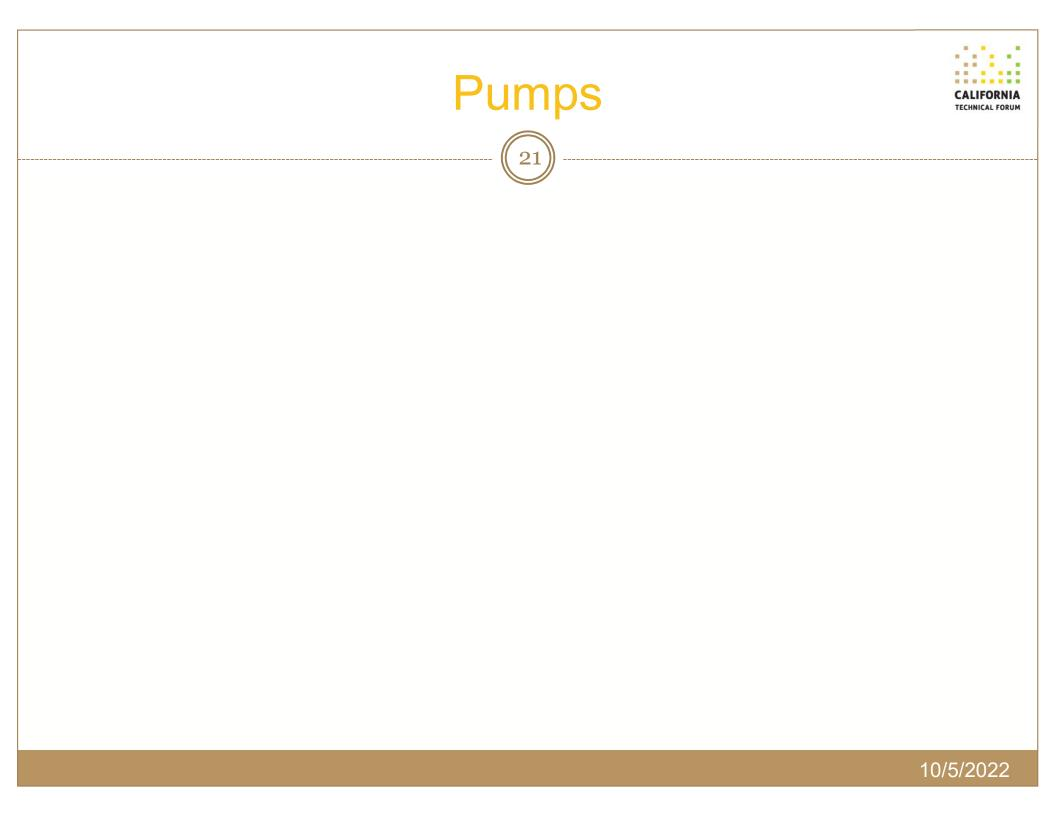
(19)



Pumps



Section	Guide	Responses
Technology Summary	Describe the technology/measure and how it saves energy	
Measure Case Description	Describe high efficiency scenario and any boundaries (i.e., equipment efficiency > X; equipment size > Y)	
Base Case Description	Describe base scenario and any boundaries (i.e., equipment efficiency > X; equipment size > Y)	
Code Requirements	Identify relevant code requirements	
Program Requirements/ Exclusions	Identify eligibility requirements	
Data Collection Requirements	List key parameters	
kWh, kW, and Therms Savings (TBD)	Indicate which savings parameters are relevant Describe proposed method(s) for estimating savings (existing/available tools if applicable)	
Non-Energy Impacts	Indicate whether there are non-energy impacts to count	
DEER Differences Analysis	Compare to DEER approach if applicable	



Chiller Measures



Section	Guide	Responses
Technology Summary	Describe the technology/measure and how it saves energy	
Measure Case Description	Describe high efficiency scenario and any boundaries (i.e., equipment efficiency > X; equipment size > Y)	
Base Case Description	Describe base scenario and any boundaries (i.e., equipment efficiency > X; equipment size > Y)	
Code Requirements	Identify relevant code requirements	
Program Requirements/ Exclusions	Identify eligibility requirements	
Data Collection Requirements	List key parameters	
kWh, kW, and Therms Savings (TBD)	Indicate which savings parameters are relevant Describe proposed method(s) for estimating savings (existing/available tools if applicable)	
Non-Energy Impacts	Indicate whether there are non-energy impacts to count	
DEER Differences Analysis	Compare to DEER approach if applicable	




Chiller Measures

(23)





Section	Guide	Responses
Technology Summary	Describe the technology/measure and how it saves energy	
Measure Case Description	Describe high efficiency scenario and any boundaries (i.e., equipment efficiency > X; equipment size > Y)	
Base Case Description	Describe base scenario and any boundaries (i.e., equipment efficiency > X; equipment size > Y)	
Code Requirements	Identify relevant code requirements	
Program Requirements/ Exclusions	Identify eligibility requirements	
Data Collection Requirements	List key parameters	
kWh, kW, and Therms Savings (TBD)	Indicate which savings parameters are relevant Describe proposed method(s) for estimating savings (existing/available tools if applicable)	
Non-Energy Impacts	Indicate whether there are non-energy impacts to count	
DEER Differences Analysis	Compare to DEER approach if applicable	



Small HVAC



Section	Guide	Responses
Technology Summary	Describe the technology/measure and how it saves energy	
Measure Case Description	Describe high efficiency scenario and any boundaries (i.e., equipment efficiency > X; equipment size > Y)	
Base Case Description	Describe base scenario and any boundaries (i.e., equipment efficiency > X; equipment size > Y)	
Code Requirements	Identify relevant code requirements	
Program Requirements/ Exclusions	Identify eligibility requirements	
Data Collection Requirements	List key parameters	
kWh, kW, and Therms Savings (TBD)	Indicate which savings parameters are relevant Describe proposed method(s) for estimating savings (existing/available tools if applicable)	
Non-Energy Impacts	Indicate whether there are non-energy impacts to count	
DEER Differences Analysis	Compare to DEER approach if applicable	



Small HVAC

27





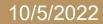
VFD on HVAC Fans

Section	Guide	Responses
Technology Summary	Describe the technology/measure and how it saves energy	
Measure Case Description	Describe high efficiency scenario and any boundaries (i.e., equipment efficiency > X; equipment size > Y)	
Base Case Description	Describe base scenario and any boundaries (i.e., equipment efficiency > X; equipment size > Y)	
Code Requirements	Identify relevant code requirements	
Program Requirements/ Exclusions	Identify eligibility requirements	
Data Collection Requirements	List key parameters	
kWh, kW, and Therms Savings (TBD)	Indicate which savings parameters are relevant Describe proposed method(s) for estimating savings (existing/available tools if applicable)	
Non-Energy Impacts	Indicate whether there are non-energy impacts to count	
DEER Differences Analysis	Compare to DEER approach if applicable	



VFD on HVAC Fans

29)



Measure Characterization Fields



Measure Champions will continue to draft Measure Characterizations including savings calculation approach with stakeholder input

- Technology Summary
- Measure Case Description
- Base Case Description
- Code Requirements
- Program Requirements/Exclusions
- Data Collection Requirements
- kWh, kW, and Therms Savings (TBD)
- Life Cycle (EUL)
- Base Case Material Cost (\$/Unit)
- Measure Case Material Cost (\$/Unit)
- Base Case Labor Cost (\$/Unit)
- Measure Case Labor Cost (\$/Unit)
- Net-to-Gross
- Gross Savings Installation Adjustment (GSIA)
- Non-Energy Impacts
- DEER Differences Analysis

		NG DATA	PERMUTATIONS SUBSCRIPTIONS
Measure Details		Measure Package	
STATEWIDE MEASURE ID SWWH008	SOURCE DESCRIPTION SWWH008-01	and reference files, a PDF of the c	SV files of parameters, value tables, permutation table characterization, as well as the measure JSON file xt file format used for structured data).
Boiler, Process	WH - Service & Domestic Hot Water	DOWNLOAD MEASURE	
EFFECTIVE DATE January 1, 2020	PALEAD	Or you can download a PDF of th Package.	e characterization only, separate from the full Measure
		Characterization	
Measure Case Description Base Case Description		ric Demand Reduction (kW) p. (Therms)	Net-to-Gross Gross Savings Installation Adjustment (GSIA)
Base Case Description		gs (Therms)	697 See 5
	Life Cycle	Material Cost (S/Unit)	Non-Energy Impacts DEER Differences Analysis
	DaraCara		
Program Requirements			
Code Requirements Program Requirements Program Exclusions Data Collection Requirements	Measure C	ase Material Cost (S/Unit) Labor Cost (S/Unit)	

See examples of Measure Characterizations for deemed measures in the eTRM

October Charette

Joint Cal TF + Custom Subcommittee

Thursday, 10/27

LACI, Los Angeles (remote options)

10am – 5pm Charette

5 – 6:30pm Happy Hour

Custom Charette

 Stakeholder discussions to shape long term custom roadmap for Cal TF/eTRM

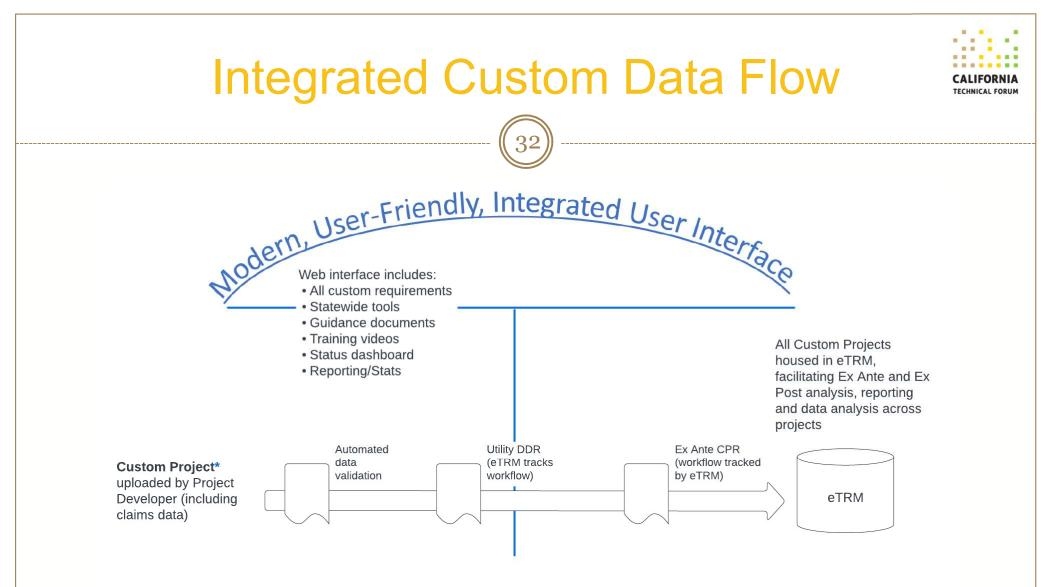
Goal

- Develop common understanding of issues, opportunities, and challenges
- Achieve shared vision for custom improvements and draft custom roadmap
- Understand steps to arrive at the shared vision

Topics

- Integrated Custom Data Flow
- SW Standard Measures in the eTRM
- SW Standard Custom Nomenclature
- SW templates and organizing customer/PII data
- eTRM enhancements for custom measures, custom projects, and technical review workflows
- Regulatory Review
- Disposition Database

RSVP and share input: arlis.reynolds@futee.biz



- SW standardized nomenclature
- SW standardized project template, by Project Type
- SW calculation tools, where applicable
- SW standardized data collection requirements, by Project Type
- Standardized / consolidated baseline
- Standardized, approved custom tools

*All PII encrypted





There remains significant EE savings opportunity for custom measures. We can capture additional EE savings and reduce costs if we 1) organize, simplify, streamline, and standardize custom guidance, tools, and processes and 2) clarify regulatory requirements.

Meeting Wrap-Up & Next Steps

Action Items

- All members continue to provide input on resources, guidance, etc. measure standardization
- Measure Champions develop draft Measure Characterizations
- Cal TF prepare materials for Charette

Upcoming

- 10/27 Custom Charette (all day)
- 11/2 Custom Subcommittee (1-3pm)

